



## Large Surface Folding Pool LARGE

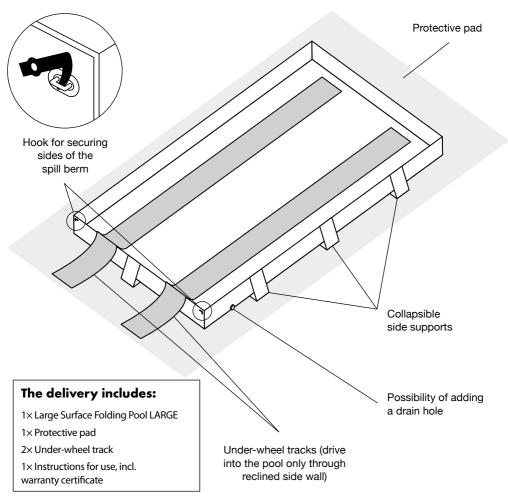




This document describes the operation and characteristics of the Large Surface Folding Pool LARGE (hereinafter "pool" or "berm"). It contains important information about how to use the pools properly and how to increase their reliability and life. This document must always be available in the place where the pools are used. Keep it together with the pools at all times. The operator is responsible for using the pools safely and in compliance with the instructions in this manual, which applies to any third persons as well. If you have any doubts about the correct use of the pools, please contact the manufacturer or an authorized dealer.

Large Surface Folding Pools LARGE are designed primarily for mobile use as a protection against leakage of hazardous substances into the soil and water, eg. during repairs or cleaning of vehicles and machines decontamination and washing of all types of vehicles. They have a shapeable construction and can be manufactured in any size required by the customer.

## **Large Surface Folding Pool LARGE**

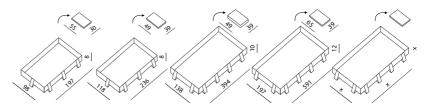


# Specification of types of Large Surface Folding Pools LARGE

Large Surface Folding Pools LARGE have welded corners, yet they enable complete unfolding to a flat surface, entering into the pool, eg. by a car or other vehicle, and to be easily washed after usage.

Large Surface Folding Pools LARGE are produced in several basic sizes, but we also produce spill berms and pools according to individual customer requirements.

#### **Technical details**



Туре	ET LARGE 111	ET LARGE 333	ET LARGE 444	ET LARGE 555	ET LARGE INDIVID
Dimensions (in)	197 × 98 × 8	236×118×8	394 × 138 × 10	591 × 197 × 12	dimensions according to customer's requirements (x)
Capacity (gal)	660	951	2312	5944	
Dimensions when folded up (in)	55 × 30 × 6	49×39×6	49 × 39 × 14	65 × 39 × 8	
Weight (lb)	112.5	168	331	606	

## General information



When using the berms, observe these instructions as well as all the safety notices herein.

- The berms are designed as fast solution for emergency situations. They are intended for catching hazardous substances leaking into the environment.
- 2. They are produced in different dimensions.
- 3. Their structure can be shaped and adapted to uneven surface and other obstacles.
- 4. The berms are self-supporting.
- They are made of a chemically resistant material PVC with a protective proofing layer (PES/PVC 2 lb/10.7 ft²) – see Chemical resistance certificate, p. 7.

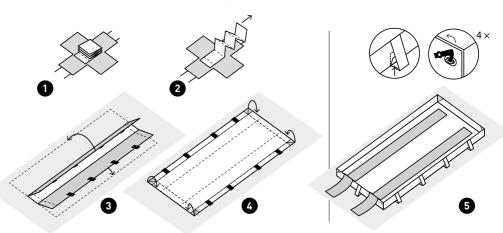
- The berms are not intended for long-term storage of aggressive substances.
- 7. The range of temperatures for the use of the berms is from -22 °F to +158 °F.
- 8. As a standard, the berms are delivered in transport bags.
- In order to increase the life of the berms you must always use the following accessories: protective pad and under-wheel tracks which are part of the product on standard models.
- The berm can be fitted with a drain hole and a ball valve on request.

# Instructions for putting the berm into the ready-to-use position



Take the berm and the accessories out of the transport bag. Place a protective pad on the cleaned surface and spread the pool on a flat surface. By lifting the sides, securing the corners with yellow hooks and securing the collapsible side supports, the LARGE folding pool is simply created.

#### Illustrated instructions for assembly of Large Surface Folding Pool LARGE



## Handling instructions and safety warnings

- 1. Put the berm onto a flat surface, if possible.
- 2. Make sure there are no sharp objects under the berm, such as pieces of broken glass, nails, sharp stones, etc., which might mechanically damage its bottom.
- 3. Do not put the product near fire or any other sources of heat.
- 4. The range of temperatures for the use of the berms is from -22  $^{\circ}$ F to +158  $^{\circ}$ F.
- 5. The berms are resistant to a large number of different liquids and loose materials see the Chemical resistance certificate, p. 7.
- 6. The berms are not intended for long-term storage of aggressive substances.
- 7. Fill the berm up only to the upper weld joint of the reinforcement.
- 8. Do not move or pull an empty or a filled berm on the ground the manufacturer's warranty does not cover mechanical damage.
- After each use it is necessary to wash the berm thoroughly, clean it with suitable detergents and let it dry completely.
- 10. Observe the safety measures for working with hazardous liquids and with substances harmful to the environment.
- 11. Make sure you observe any necessary precautions regarding personal safety, such as the use of protective equipment.



Standard models of LARGE Folding Pools are supplied with under-wheel tracks and a protective pad, which significantly extend the life of the pool. The following optional accessories for LARGE Folding Pools are provided for a surcharge.

Туре	ET LARGE 111	ET LARGE 333	ET LARGE 444	ET LARGE 555	ET LARGE INDIVID
Standard accessories					
Transport bag	yes	yes	yes	yes	yes
Protective pad (in)	217×118	256 × 138	433 × 177	630 × 236	yes
Under-wheel tracks (in)	236 × 24	276 × 24	433 × 24	630 × 24	yes
Optional accessories at extra cost					
Drain hole D25/other	yes	yes	yes	yes	yes
Ball valve D25/other	yes	yes	yes	yes	yes
5m hose with a coupling D25	yes	yes	yes	yes	yes



#### Maintenance and storage

After the draining and prescribed environment-friendly disposal of the collected substance, the product must be washed with proper neutralization detergent (in the case of aggressive substances) and lukewarm water or another suitable detergent. We recommend storing the pools folded in the carrying bag so that they are not damaged while not in use. The pool must be dried thoroughly before it is put into the bag. For long-term storage, place the pool in a dry place out of the reach of UV radiation.

### Important contact information

Qualified service: ECCOTARP USA, inc. 357 West 36th Street New York, NY 10018 USA

info@eccofighter.com T: 1 212-725-9845

## Repair

Any repair work on the pool must always be done by the manufacturer's qualified personnel. In the event of unprofessional repair or design change, the product's proper operation cannot be guaranteed. If you want to request repair, order accessories or lodge a complaint, please, contact your qualified supplier.

### **Warranty conditions**

The warranty period is indicated in the warranty certificate on the last page of these Instructions for use. The warranty period is 24 months and begins on the day indicated in the warranty certificate. The warranty does not apply to the normal wear and tear or to damage caused by improper use or by the instructions in this manual not being observed.

**Warning** – the warranty does not cover damage from long-term exposure to chemicals. This can also occur after the product is improperly cleaned after intervention. Even a small amount of aggressive chemicals will cause degradation of the material from which it is made during long-term exposure. This can be manifested by microscopic cracks on the surface, or by a change in the properties of the material, which can lead to easy damage and tearing.

### **Disposal**

The product must be disposed of in compliance with applicable legal regulations and with the user's internal directives.

# Chemical resistance certificate

Applicable to all types of Collapsible Spill Berms, Tanks, Funnels, Drip trays and Protective Liners.

#### Resistance levels:

A) resistant

B) resistant for at least 3 hours

C) non-resistant

Name of substance	Chemical formula	Resistance level at the tem- perature of 68 °F	Resistance level at the tem- perature of 140 °F	Name of substance	Chemical formula	Resistance level at the tem- perature of 68 °F	Resistance level at the temper- ature of 140 °F
LIQUID SUBSTANCES	5						
Acetone	CH₃COCH₃	С	C	Hydrogen	H₂S	Α	В
Acetonitrile	CH₃CN	Α	A	sulphide			
Ammonia	NH <sub>3</sub>	Α	A	Styrene	C <sub>8</sub> H <sub>8</sub>	Α	Α
Benzene	C <sub>6</sub> H <sub>6</sub>	В	В	Pentane	C <sub>5</sub> H <sub>12</sub>	A	A
Tar	mixture	С	C	Toluene	C <sub>6</sub> H <sub>5</sub> CH <sub>3</sub>	C	C
Dimethyl- formamide	C <sub>3</sub> H <sub>7</sub> NO	Α	A	Salt water Water	H <sub>2</sub> O	A A	A A
Ethanol	C <sub>2</sub> H <sub>5</sub> OH	В	В		H <sub>2</sub> O <sub>2</sub>	Α	
Ethylene glycol	C <sub>2</sub> H <sub>6</sub> O <sub>2</sub>	В	В	Hydrogen peroxide	П2О2	А	Α
Ethyl acetate	C <sub>4</sub> H <sub>8</sub> O <sub>2</sub>	C	C	Kerosene	C <sub>9</sub> -C <sub>16</sub>	В	В
Ethylbenzene	C <sub>8</sub> H <sub>10</sub>	A	A		., .,		
Formaldehyde	CH <sub>2</sub> O	В	В	SOLID SUBSTANCES			
Chlorine	CI	C	C	Ammonium acetate	CH₃COONH₄	A	A
Chloroform	CHCl <sub>3</sub>	C	C		Na <sub>2</sub> [B <sub>4</sub> O <sub>5</sub> (OH) <sub>4</sub> ]+8H <sub>2</sub> O	A	A
Transformer oil		Α	A	Borax	mixture	A	A
Gear oil		В	В	Sugar	KCN	A	A
SAE 40 oil		A	A	Potassium cyanide Ammonium nitrate	NH <sub>4</sub> NO <sub>3</sub>	A	A
Lubricating oil		Α	A		· · ·		
Silicone oil		A	A	Calcium nitrate	Ca(NO <sub>3</sub> ) <sub>2</sub>	A	A
Turpentine dis- tillates		В	В	Phenol Ammonium	C <sub>6</sub> H <sub>5</sub> OH (NH <sub>4</sub> ) <sub>3</sub> PO <sub>4</sub>	B A	A A
Hydrochloric acid	HCI	В	В	phosphate			
Nitric acid	HNO <sub>3</sub>	В	В	Potassium nitrate	KNO₃	Α	Α
Phosphoric acid	H <sub>3</sub> PO <sub>4</sub>	Α	В	Potassium	КОН	Α	Α
Formic acid	НСООН	В	В	Sodium hydroxide	NaOH	A	A
Acetic acid	CH₃COOH	Α	В	Ammonium chloride	NH₄CI	Α	Α
Sulphuric acid	H <sub>2</sub> SO <sub>4</sub>	Α	В	cilionae			
Sulphurous acid	H₂SO₃	Α	В	OPERATING FLUIDS			
Isopropyl alcohol	C₃H <sub>8</sub> O	В	В	Gas		В	В
Methanol	CH₃OH	В	В	Diesel fuel		В	В
Methylene chloride	CH <sub>2</sub> Cl <sub>2</sub>	С	C	Motor oil		В	В
Sodium chloride solution 20%	NaCl	A	A	Methyl tert-butyl ether (MTBE)	C <sub>5</sub> H <sub>12</sub> O	В	В
Mercury	Hg	A	A	Hydraulic oils		В	В
,	-			,			

#### **Notice:**

Eccotarp collapsible products are compatible to varying degrees with the substances listed above.

However, given the almost unlimited number of potential combinations of chemicals plus the influence of factors such as concentration and temperature, this list does not claim to be definitive and is only intended for informative purposes in predicting the behaviour of the chemicals concerned.

Compatibility with the listed substances cannot be entirely guaranteed. Neither the manufacturer nor the distributor provides any warranty, nor do they accept any responsibility for resultant damage.

For a reliable estimate of the level of resistance to a specific substance, we recommend you to test small samples using miniature laboratory funnels which can be provided upon request by the manufacturer.



The Eccotarp collapsible products are not intended for long-term storage of retrieved spilt liquids. They were developed first and foremost for rapid use in emergencies, for capturing hazardous substances during the time immediately before its correct disposal.

## **Warranty Certificate**

#### This product is guaranteed for 24 months.



#### This warranty covers:

for defects caused by a manufacturing defect of the material used, in particular a leak at the welds, a defect in the fittings and any other damage, not caused by demonstrable mishandling by the user or any modification of the product.

#### This warranty does not cover:

damages caused by improper handling and use of the product and failure to follow the "user manual". For example, punctures or other damage caused by placing the product in an inappropriate area with sharp objects, use or placing the product near open flames, and other inappropriate uses.

**Warning** – the warranty does not cover damage from long-term exposure to chemicals. This can also occur after the product is improperly cleaned after intervention. Even a small amount of aggressive chemicals will cause degradation of the material from which it is made during long-term exposure. This can be manifested by microscopic cracks on the surface, or by a change in the properties of the material, which can lead to easy damage and tearing.

## The manufacturer is not liable for direct or indirect damage caused by other than the recommended use of the product.

Complaints must be applied within 24 months of purchase from your supplier. When applying please provide your complaint with full details – product serial number, proof of purchase, appropriate photographic documentation and a detailed description of the circumstances in which a fault has occurred.

Product name:	 		
Production code:	St Siç	 tamp and gnature:	
Date of sale:	pr	 n case of roblems, lease contact:	
Failure description:			